# Feasibility of UV lasing without inversion in mercury vapor

#### Martin R. Sturm,\* Benjamin Rein, Thomas Walther, and Reinhold Walser

Institut für Angewandte Physik, Technische Universität Darmstadt, Hochschulstraße 4A, Darmstadt D-64289, Germany \*Corresponding author: martin.sturm@physik.tu-darmstadt.de

Received April 16, 2014; revised June 23, 2014; accepted June 24, 2014; posted June 26, 2014 (Doc. ID 210349); published July 31, 2014

We investigate the feasibility of UV lasing without inversion at a wavelength of 253.7 nm utilizing interacting dark resonances in mercury vapor. Our theoretical analysis starts with radiation-damped optical Bloch equations for all relevant 13 atomic levels. These master equations are generalized by considering technical phase noise of the driving lasers. From the Doppler broadened complex susceptibility we obtain the stationary output power from semiclassical laser theory. The finite overlap of the driving Gaussian laser beams defines an ellipsoidal inhomogeneous gain distribution. Therefore, we evaluate the intra-cavity field inside a ring laser self-consistently with Fourier optics. This analysis confirms the feasibility of UV lasing and reveals its dependence on experimental parameters. © 2014 Optical Society of America

OCIS codes: (270.1670) Coherent optical effects; (270.3430) Laser theory; (140.7240) UV, EUV, and X-ray lasers.

http://dx.doi.org/10.1364/JOSAB.31.001964

### 1. INTRODUCTION

Developing powerful, coherent light sources ranging from UV to X-ray is a major quest in laser development, with relevant applications from spectroscopy and lithography to material science. Conventional lasing requires population inversion, which becomes increasingly difficult for shorter wavelengths, since the threshold pumping power scales with the laser frequency  $\omega^4$  to  $\omega^6$ . In the UV regime, lasing without inversion (LWI) is a possible pathway to overcome this problem [1–7].

To date, several experiments [8–11] have been conducted showing that inversionless lasing is, in fact, feasible. However, the lasing wavelengths were not significantly shorter than the driving fields' wavelengths. Despite all commitment, a laser based on the LWI concept operating in the UV regime is yet to be built. The large majority of existing UV lasers are based on nonlinear harmonic frequency generation. Developing an alternative to this technique using LWI might allow for new applications.

Doppler broadening is a major obstacle in UV LWI when driving frequencies are strongly disparate [6]. One path to circumvent this problem is transient LWI [12–14]. However, it is limited to pulsed lasing. Another path allowing for Doppler-free cw LWI has been proposed by Fry  $et\ al.\ [15]$ . It is based on the concept of interacting dark resonances [16]. The proposed experiment allows for lasing on the  $6^3P_1\leftrightarrow 6^1S_0$  transition in mercury at a wavelength of 253.7 nm. This idea can also be applied to similar schemes, for example, in mercury and krypton [17] at wavelengths of 185 and 116.5 nm, respectively.

In this paper, we provide a realistic three-dimensional theoretical analysis of the experiment proposed by Fry *et al.* The article is structured as follows. In Sections 2 and 3, the basic LWI scheme is introduced and applied to the realistic 13-level scheme of mercury. Section 4 introduces the Doppler-free three-photon resonance [15], which shields the linear gain

coefficient from inhomogeneous line broadening. Further broadening effects are considered in Section 5. We consider technical phase noise of the driving fields and assess its effect on laser gain in Section 6. In Section 7, the stationary laser power is calculated using self-consistent semiclassical laser theory. In the concluding Section 8, we use the linear gain coefficient of the spatially inhomogeneous mercury vapor and evaluate the intracavity field modes of a four-mirror ring laser resonator self-consistently within Fourier optics.

## 2. INTERACTING DARK RESONANCES

We implement LWI in a four-level scheme, as shown in Fig.  $\underline{\mathbf{1}}$ . In such a scheme, with three allowed dipole transitions driven by a strong and a weak external electric field  $\mathbf{E}_s$  and  $\mathbf{E}_w$ , respectively, and a probe field  $\mathbf{E}_p$ , one finds interacting dark resonances.

For each of these fields, j = s, w, p, the positive frequency components are given by

$$\mathbf{E}_{i}^{(+)}(\mathbf{r},t) = \mathcal{E}_{j}(\mathbf{r},t)\epsilon_{j} \exp(-i\omega_{j}t), \tag{1}$$

with the angular frequencies  $\omega_j$ , polarization vectors  $\epsilon_j$ , and slowly varying amplitudes  $\mathcal{E}_j$ . For each of the three dipole transitions we obtain the corresponding Rabi frequencies  $\Omega_p = \mathbf{d}_{ab} \cdot \epsilon_p \mathcal{E}_p / \hbar$ ,  $\Omega_s = \mathbf{d}_{ca} \cdot \epsilon_s \mathcal{E}_s / \hbar$ , and  $\Omega_w = \mathbf{d}_{cd} \cdot \epsilon_w \mathcal{E}_w / \hbar$  with the dipole matrix elements of the respective transitions  $\mathbf{d}_{ab}$ ,  $\mathbf{d}_{ca}$ , and  $\mathbf{d}_{cd}$ .

Within the dipole and rotating wave approximation [18], one finds for the Hamiltonian matrix

$$H = -\hbar \begin{pmatrix} 0 & \Omega_p^* & \Omega_s & 0\\ \Omega_p & -\Delta_p & 0 & 0\\ \Omega_s^* & 0 & \Delta_s & \Omega_w^*\\ 0 & 0 & \Omega_w & \Delta_s - \Delta_w \end{pmatrix}, \tag{2}$$

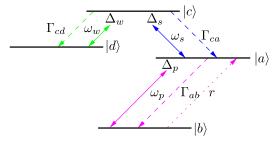


Fig. 1. Basic four-level coupling scheme for LWI. The solid arrows represent coherent coupling, the dashed arrows incoherent decay and the dotted arrow incoherent pumping. Here,  $a \rightarrow b$  represents the probe transition while  $c \rightarrow a$  and  $c \rightarrow d$  are the coherent driving transitions.

where the matrix elements are sorted in the order of the basis  $\{|a\rangle,|b\rangle,|c\rangle,|d\rangle\}$ . The detunings are defined as  $\Delta_p=\omega_p-(\omega_a-\omega_b),\,\Delta_s=\omega_s-(\omega_c-\omega_a),\,$  and  $\Delta_w=\omega_w-(\omega_c-\omega_d),\,$  with  $\hbar\omega_i$  being the energy of the respective atomic state.

The origin of LWI can be understood best in the dressed state picture. There, one finds for the eigenstates and energies of the Hamiltonian

$$|0\rangle = |d\rangle - \frac{\Omega_w^*}{\Omega_*^*} |a\rangle, \qquad E_0 = 0,$$
 (3)

$$|\pm\rangle = \frac{1}{\sqrt{2}} \bigg( |a\rangle \mp \frac{|\Omega_s|}{\Omega_s} |c\rangle \frac{\Omega_w}{\Omega_s} |d\rangle \bigg), \qquad E_\pm = \pm \hbar |\Omega_s|, \qquad (4)$$

assuming vanishing  $\Omega_p$  and first order contributions in  $\Omega_w$ . For the sake of simplicity, resonant coupling fields were chosen. For vanishing  $\Omega_w$ , the states  $|+\rangle$  and  $|-\rangle$  correspond to the well-known Autler–Townes doublet of the three-level ladder system  $|b\rangle$ ,  $|a\rangle$ , and  $|c\rangle$ . Hence, probing the transition  $a \leftrightarrow b$ , one observes the Autler–Townes splitting in the absorption spectrum. For finite values of  $\Omega_w$ , the state  $|0\rangle$ , originally corresponding to the bare state  $|d\rangle$ , contains an admixture of  $|a\rangle$  and, by this means, couples to  $|b\rangle$ . This transition corresponds to the three-photon transition  $d \leftrightarrow b$  in the bare state picture and is responsible for a sharp absorption feature that can be used for LWI, as we will see in the following section.

# 3. RADIATION-DAMPED OPTICAL BLOCH EQUATIONS

As atoms are embedded in an open system, they experience radiation damping, which is described by means of optical Bloch equations,

$$\partial_t \hat{\rho} = (\mathcal{L}_c + \mathcal{L}_i)\hat{\rho},\tag{5}$$

for the reduced density operator  $\hat{\rho}$  of the atomic system. Within the Born–Markov approximation [19,20], one finds for the coherent evolution the Liouvillian

$$\mathcal{L}_c \hat{\rho} = -\frac{i}{\hbar} [\hat{H}, \hat{\rho}], \tag{6}$$

which is the free Hamiltonian evolution of a multilevel atom in presence of coherent laser radiation, i.e., Eq. (2). Irreversible radiation damping is represented by the incoherent Liouvillian

$$\mathcal{L}_{i}\hat{\rho} = \sum_{k \in \mathcal{D}} \Gamma_{k} \frac{n_{k} + 1}{2} (2\hat{s}_{k}\hat{\rho}\hat{s}_{k}^{\dagger} - \hat{s}_{k}^{\dagger}\hat{s}_{k}\hat{\rho} - \hat{\rho}\hat{s}_{k}^{\dagger}\hat{s}_{k})$$

$$+ \sum_{k \in \mathcal{D}} \Gamma_{k} \frac{n_{k}}{2} (2\hat{s}_{k}^{\dagger}\hat{\rho}\hat{s}_{k} - \hat{s}_{k}\hat{s}_{k}^{\dagger}\hat{\rho} - \hat{\rho}\hat{s}_{k}\hat{s}_{k}^{\dagger}).$$
 (7)

The sum extends over all allowed transitions  $\mathcal{D}=\{ab,ca,cd\}$  and the corresponding natural decay rates  $\Gamma_{ab}$ ,  $\Gamma_{ca}$ , and  $\Gamma_{cd}$ . The mean photon number of the transition k is labeled by  $n_k$  and corresponds to the lowering operator  $\hat{s}_k$ . For the scheme shown in Fig. 1, they are defined as  $\hat{s}_{ab}=|b\rangle\langle a|$ ,  $\hat{s}_{ca}=|a\rangle\langle c|$ , and  $\hat{s}_{cd}=|d\rangle\langle c|$ . Since the thermal population of optical modes is negligible in the proposed experiment, we choose  $n_{ca}=n_{cd}=0$ . However, to model an incoherent, bidirectional pump on the lasing transition  $a \leftrightarrow b$ , we set the photon number  $n_{ab}=r/\Gamma_{ab}$  proportional to the pump rate r.

The polarization density of the gas is

$$\mathbf{P} = \mathcal{N} \operatorname{Tr}\{\hat{\mathbf{d}} \,\hat{\rho}\} \tag{8}$$

with the atomic density  $\mathcal N$  and the dipole operator  $\hat{\mathbf d}$ . The part of the polarization density associated to the probe transition is spectrally well separated from the other parts and will be called  $\mathbf P_p$ .

In the mercury vapor cell the atomic density is calculated for a given temperature T using the ideal gas law and the vapor pressure of mercury [21,22]. If not specified otherwise, then a temperature of T=300 K is used for calculations in this paper, resulting in an atomic density of  $\mathcal{N}=9.2\times10^{13}$  cm<sup>-3</sup>.

Assuming linear response [23] and an isotropic medium, the polarization density on the probe transition is proportional to the applied field

$$\mathbf{P}_{n}^{(+)} = \epsilon_0 \chi^{(1)} \mathbf{E}_{n}^{(+)}, \tag{9}$$

defining the linear complex susceptibility as

$$\chi^{(1)} = \chi' + i\chi'' = \frac{|d_{ab}|^2 \mathcal{N}}{\epsilon_0 \hbar \Omega_p} \rho_{ab}. \tag{10}$$

The susceptibility's real part  $\chi'$  accounts for dispersion while its imaginary part  $\chi''$  describes absorption/gain. For z, the probe field is attenuated (absorption), whereas for  $\chi'' < 0$  it is amplified (gain). To find the linear absorption spectrum  $\chi''(\Delta_p)$ , we solved Eq. (5) in the stationary limit. Figure 2 shows the resulting spectra. The absorption spectra show peaks at  $\Delta_p = \pm |\Omega_s|$ , corresponding to the Autler–Townes splitting, as expected. At the three-photon resonance  $\Delta_p = \Delta_w - \Delta_s$ , in the center of the spectra a very sharp peak occurs that can be explained by the interaction of the dark resonances  $|0\rangle$  and  $|b\rangle$  [15,16].

These results reveal that even a small amount of incoherent pumping can invert the sharp absorption peak into a gain dip and lead to lasing on the probe transition. The fact that only the central peak is inverted while the rest of the spectrum is merely unchanged, indicates that the population on the lasing transition is not inverted. Based on this idea [16], a proposal for an LWI experiment in mercury was published [15] that allows for cw lasing in the UV and VUV regime. The goal of the following sections will be to investigate the feasibility of this proposal with regard to a realistic setting.

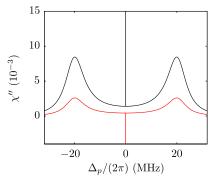


Fig. 2. Absorption  $\chi''(\Delta_p)$  on the lasing transition versus detuning  $\Delta_p$  with  $\Omega_s = 2\pi \times 20.7$  MHz,  $\Omega_w = 2\pi \times 0.3$  MHz, and  $\Delta_s = \Delta_w = 0$ . In the absence of incoherent pumping (r=0), we obtain pure absorption (black line); however, in the presence of an incoherent pump (r=5 kHz), one finds gain (red line). The characteristic features of the plot are the Autler–Townes doublet at  $\pm \Omega_s$ , as well as the extremely sharp LWI resonance ( $\sim$ 1 kHz) in the center. For representation purposes, we have truncated the central peaks.

## A. Realistic Coupling Scheme for Mercury

Following [15], we introduce the full coupling scheme (Fig. 3) for all relevant two-electron states of mercury [24], including an additional trapping state  $|e\rangle$ . These 13 states can be classified by the Zeeman manifolds

$$\mathcal{Z}_a = \{ | n_a = 6, J_a = 1, m_a = 0, \pm 1 \rangle \},$$
 (11)

$$\mathcal{Z}_b = \{ | n_b = 6, J_b = 0, m_b = 0 \rangle \},$$
 (12)

$$\mathcal{Z}_c = \{ | n_c = 7, J_c = 1, m_c = 0, \pm 1 \rangle \},$$
 (13)

$$\mathcal{Z}_d = \{ | n_d = 6, J_d = 2, m_d = 0, \pm 1, \pm 2 \rangle \},$$
 (14)

$$\mathcal{Z}_e = \{ | n_e = 6, J_e = 0, m_e = 0 \rangle \}.$$
 (15)

The atomic states are labeled as  $|n_i,J_i,m_i\rangle$  with the principal quantum number  $n_i$ , the total angular momentum quantum number  $J_i$ , and the projection quantum number  $m_i$ .

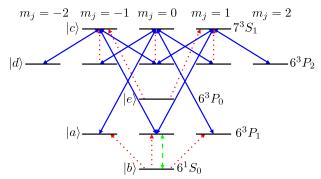


Fig. 3. Coupling scheme of mercury, including all relevant states for the experiment and their Zeeman structure. The optical couplings are: the coherent driving fields (solid blue), the incoherent pumping fields and the spectrally broad repump field (dotted red), the lasing transition (dashed green).

To prevent population trapping in  $|e\rangle$ , a repump field

$$\mathbf{E}_r^{(+)}(\mathbf{r},t) = \mathcal{E}_r(\mathbf{r},t)\epsilon_r \, \exp(-i\omega_r t),\tag{16}$$

is introduced with a detuning  $\Delta_r = \omega_r - (\omega_c - \omega_e)$ . Further, an incoherent pump rate  $r_{cd}$  on the  $\Delta m = 0$  transitions between  $|c\rangle$  and  $|d\rangle$  prevents population trapping in  $|6,2,\pm 1\rangle$ .

Using a convenient interaction picture, the system's Hamiltonian  $\hat{H}=\hat{H}_0+\hat{V}$  in dipole and rotating wave approximation is given by

$$\hat{H}_0 = \hbar \Delta_p \hat{s}_{bb} - \hbar \Delta_s \hat{s}_{cc} + \hbar (\Delta_w - \Delta_s) \hat{s}_{dd} + \hbar (\Delta_w - \Delta_r) \hat{s}_{ee},$$
(17)

$$\hat{V} = -\hbar \sum_{q=0,\pm 1} (\Omega_p^q \hat{s}_{ab}^q + \Omega_s^q \hat{s}_{ca}^q + \Omega_w^q \hat{s}_{cd}^q + \Omega_r^q \hat{s}_{ce}^q) + \text{H.c.} \quad (18)$$

The projection operators are defined as

$$\hat{s}_{jj} = \sum_{k \in \mathcal{Z}_j} |k\rangle\langle k|,\tag{19}$$

and the lowering operators are given by

$$\hat{\mathbf{s}}_{ij}^{q} = \sum_{\mathcal{Z}_{i},\mathcal{Z}_{j}} (-1)^{J_{i}-m_{i}} \sqrt{2J_{i}+1}$$

$$\times \begin{pmatrix} J_{i} & 1 & J_{j} \\ -m_{i} & q & m_{j} \end{pmatrix} |n_{j},J_{j},m_{j}\rangle\langle n_{i},J_{i},m_{i}|, \qquad (20)$$

employing Wigner 3-j symbols [24] and the spherical polarization vectors  $\mathbf{e}_{q=0} = \mathbf{e}_z$ ,  $\mathbf{e}_{q=\pm 1} = \mp (\mathbf{e}_x \pm i\mathbf{e}_y)/\sqrt{2}$ . The Rabi frequencies polarization components are given by

$$\Omega_p^q = \mathbf{e}_q^* \cdot \epsilon_p \frac{\langle a \| \hat{d} \| b \rangle \mathcal{E}_p}{\hbar \sqrt{2J_a + 1}}, \qquad \Omega_s^q = \mathbf{e}_q^* \cdot \epsilon_s \frac{\langle c \| \hat{d} \| a \rangle \mathcal{E}_s}{\hbar \sqrt{2J_c + 1}}, \quad (21)$$

$$\Omega_w^q = \mathbf{e}_q^* \cdot \epsilon_w \frac{\langle c \| \hat{d} \| d \rangle \mathcal{E}_w}{\hbar \sqrt{2J_c + 1}}, \qquad \Omega_r^q = \mathbf{e}_q^* \cdot \epsilon_r \frac{\langle c \| \hat{d} \| e \rangle \mathcal{E}_r}{\hbar \sqrt{2J_c + 1}}, \quad (22)$$

with  $\langle i \| \hat{d} \| j \rangle$  being the  $i \leftrightarrow j$  transition's reduced dipole matrix element [24]. Experimental values have been taken from the NIST database [25] and are summarized in Table 1.

The laser fields' polarization vectors are given by

$$\epsilon_p = \mathbf{e}_x \qquad \epsilon_s = \epsilon_w = \epsilon_r = \mathbf{e}_y.$$
(23)

The system's Bloch equations generalize Eq. (5) by summing over all polarizations and allowed transitions.

# 4. DOPPLER BROADENING

Doppler broadening is the main obstacle for LWI at short wavelengths. This becomes increasingly problematic if the drive and probe field's frequencies differ strongly [6], as is the case in the discussed scheme. To overcome this problem, [15] proposes a Doppler-free three-photon transition. A particle moving at velocity  $\mathbf{v}$  relative to the emitter of the electromagnetic wave with angular frequency  $\omega$  and wave vector  $\mathbf{k}$ ,

Table 1. Properties of Atomic Transitions<sup>a</sup>

Transition	λ (nm)	Г (МНz)	$S(a_0^2e^2)$
$a \leftrightarrow b$	253.7	$2\pi \times 1.27$	0.19
$c \leftrightarrow a$	435.8	$2\pi \times 8.86$	6.83
$c \leftrightarrow d$	546.1	$2\pi \times 7.75$	11.8
$c \leftrightarrow e$	404.7	$2\pi \times 3.45$	2.1

"Transition, wavelength, natural line width, line strengths  $S_{ij}=\langle i\|\hat{a}||j\rangle^2$  in atomic units (Bohr radius  $a_0$  and elementary charge e).

experiences a linear Doppler-shifted frequency  $\omega' = \omega - \mathbf{k} \cdot \mathbf{v}$ . Therefore, a moving atom senses the Doppler-shifted three-photon detuning

$$\Delta_3 = \Delta_n + \Delta_s - \Delta_w - (\mathbf{k}_n + \mathbf{k}_s - \mathbf{k}_w) \cdot \mathbf{v}. \tag{24}$$

If the fields satisfy the three-photon resonance for an atom at rest, i.e.,  $\Delta_p + \Delta_s - \Delta_w = 0$ , then this is true for every velocity group by choosing  $\mathbf{k_p} + \mathbf{k_s} - \mathbf{k_w} = 0$ , as shown in Fig. 4.

The resulting velocity averaged linear susceptibility  $\chi^{(1)}(T) = \int \chi^{(1)}(\mathbf{v}) f(\mathbf{v}, T) \mathrm{d}^3 \mathbf{v}$  is defined by the Doppler distribution

$$f(\mathbf{v}, T) = \left(\frac{m}{2\pi k_B T}\right)^{3/2} \exp\left(-\frac{m\mathbf{v}^2}{2k_B T}\right),\tag{25}$$

at the temperature T with the atomic mass of mercury m and the Boltzmann constant  $k_B$ .

In Fig. 5(a), the central narrow feature of LWI for atoms at rest is shown (cf. Fig. 2). At finite temperature, this gain peak persists, even though at reduced magnitude [see Fig. 5(b)]. Both spectra are approximately Lorentzian, with a width (FWHM) of 171 kHz (a) and 256 kHz (b). As a comparison, the probe transition's Doppler width (FWHM) for a temperature of 300 K is 1.04 GHz.

### 5. OTHER BROADENING MECHANISMS

In this section, we discuss further broadening mechanisms that may affect the performance of LWI and estimate their influence on the considered system for realistic experimental conditions.

For the atomic density and temperature under consideration (cf. Section 3), we estimate the ratios of dephasing rates to radiative coherence decay rates [26–29] to  $\gamma_{ab}^{\rm deph}/\gamma_{ab}^{\rm rad}=0.07$ ,  $\gamma_{ca}^{\rm deph}/\gamma_{ca}^{\rm rad}=0.08$ , and  $\gamma_{cd}^{\rm deph}/\gamma_{cd}^{\rm rad}=0.06$ . The collisional dephasing rates of all other coherences are considerably smaller than these [27]. Therefore, we neglect collisional line broadening in our calculations. The coherence  $\rho_{bd}$  is of special importance, since it is closely connected to the aforementioned three-photon transition. We neglect its dephasing rate  $\gamma_{bd}^{\rm deph}$  assuming that it is considerably smaller than

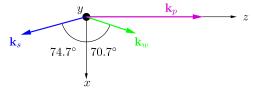


Fig. 4. Orientation of the lasers' wave vectors for a Doppler-free three-photon transition.

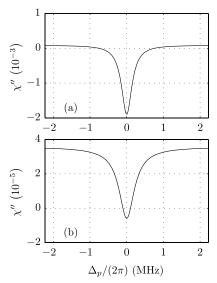


Fig. 5. Velocity-averaged absorption spectra  $\chi''(\Delta_p,T)$  of the 13-level system versus probe field detuning  $\Delta_p.$  The spectrum shown in (a) was calculated for atoms at rest while (b) is the Doppler average at T=300 K,  $\Delta_w=\Delta_s=\Delta_r=0,~\Omega_s^{\pm 1}=2\pi\times 33.5$  MHz,  $\Omega_w^{\pm 1}=2\pi\times 3.7$  MHz,  $\Omega_w^{\pm 1}=2\pi\times 2.8$  MHz, r=1.1 MHz, and  $r_{cd}=10$  MHz.

the coherence decay induced by the technical noise of the driving lasers, which we elaborate on later.

Further, we estimate the frequency shift induced by the recoil an atom exhibits during absorbing or emitting a photon [30,31]. For the lasing transition this shift is  $\delta\omega_p^{\rm rec}=\hbar\omega_p^2/(2mc^2)=2\pi\times15$  kHz, with the atomic mass of mercury m=200.6~u and the speed of light c. For the other relevant transitions, this shift is even smaller. The results of realistic calculations of the gain peak, presented later in this paper, show a width more than an order of magnitude larger than this shift. Therefore, we neglect the effect of recoil shifts in our calculations. However, it is worth mentioning that for possible generalizations of the discussed scheme toward shorter wavelength recoil effects may need to be considered.

### 6. TECHNICAL NOISE OF DRIVING FIELDS

To implement the driving laser fields  $\mathbf{E}_s$  and  $\mathbf{E}_w$ , we plan to utilize single-mode external cavity diode lasers, which exhibit predominately phase diffusion [32,33] with linewidths below 1 MHz. Further, the repump field  $\mathbf{E}_r$  will be implemented as a spectrally broadened laser with a linewidth of ~25 MHz. Clearly, technical fluctuations in the phase affect coherent multiphoton processes negatively. Therefore, we will investigate the influence of phase noise on the LWI system's gain in this section. The influence of phase noise on the absorption spectra has been discussed for two-level atoms [32,34,35] and three-level LWI schemes [36–39]. A lucid introduction to stochastic methods can be found in [40,41].

We start by writing the complex amplitudes of the slowly varying driving fields [cf. Eq. (1)] as

$$\mathcal{E}_{i}(\mathbf{r},t) = \mathcal{E}_{i}(\mathbf{r})e^{i\varphi_{i}(t)},\tag{26}$$

with the deterministic amplitude  $\mathcal{E}_j(\mathbf{r})$ , the stochastic phase  $\varphi_j(t)$ , and j=s,w,r.

The phases are modeled as stochastic processes undergoing diffusion characterized by a linewidth  $b_j$  satisfying the stochastic Ito differential equations

$$d\varphi_j(t) = \sqrt{2b_j}dW_j(t), \tag{27}$$

with  $W_j(t)$  being a standard Wiener process  $[\underline{40}]$  with a vanishing mean  $\langle dW_j(t)\rangle=0$  and variance  $\langle dW_j^2(t)\rangle=dt$ . Therefore, the probability density function  $p(\varphi_s,\varphi_w,\varphi_r,t)$  satisfies the pure diffusion Fokker–Planck equation

$$\partial_t p = (b_s \partial_{\varphi_s}^2 + b_w \partial_{\varphi_w}^2 + b_r \partial_{\varphi_r}^2) p. \tag{28}$$

The stochastic average of a quantity  $X(\varphi_s, \varphi_w, \varphi_r, t)$  with respect to the stochastic phases is given by

$$\langle X \rangle = \iiint_0^{2\pi} p X d\varphi_s d\varphi_w d\varphi_r. \tag{29}$$

It is worth noting the difference between this stochastic average, the quantum mechanical average, and the Doppler average. Throughout this paper  $\langle \cdot \rangle$  will always denote the stochastic average over the phase fluctuations. This stochastic phase-diffusion model (PDM) leads to a stationary field autocorrelation function

$$\langle \mathcal{E}_i^*(\mathbf{r}, t+\tau) \mathcal{E}_i(\mathbf{r}, t) \rangle = |\mathcal{E}_i(\mathbf{r})|^2 e^{-b_j|\tau|},$$
 (30)

and a Lorentzian spectrum with linewidth  $b_i$ .

The Bloch equations depend functionally on the stochastic driving fields; therefore, they become stochastic differential equations as well. Applying the rules of stochastic Ito calculus, one can derive ordinary differential equations for the stochastic averaged Bloch equations (cf. Appendix A).

The physical observables are stochastic averaged populations  $\langle \rho_{ii} \rangle$  and contributions to the dipole energy  $\langle \rho_{ij} e^{i\varphi_k(t)} \rangle$ . Therefore, it is useful to introduce a unitary transformation of the stochastic density operator

$$\hat{\rho}(t) = \hat{U}(t)\hat{\rho}(t)\hat{U}^{\dagger}(t), \tag{31}$$

that gauges away the stochastic phases. The resulting equations of motion for the averaged density operator  $\langle \hat{\varrho} \rangle$  over the driving fields' phase fluctuations are given by

$$\partial_t \langle \hat{\varrho} \rangle = (\mathcal{L}_c + \mathcal{L}_i + \mathcal{L}_{pd}) \langle \hat{\varrho} \rangle.$$
 (32)

The full expression of the phase diffusion Liouvillian  $\mathcal{L}_{pd}$  can be found in Appendix  $\underline{\mathbf{A}}$  which contains additional damping terms for the atomic coherences, depending on the fields' linewidths.

In Fig. 6, the resulting Doppler-averaged absorption spectra calculated from Eq. (32) are shown for different linewidths. The gain peak of the calculated absorption spectra shows a strong dependency on the driving fields' linewidths. Although its width increases with increasing linewidth, its magnitude decreases.

The dependency of the susceptibility's imaginary part at resonance  $\Delta_p=0$  on the driving fields' linewidths is shown in Fig. 7 for different temperatures. For increasing temperatures in the vapor cell the atomic density and with it the linear gain increases. However, this comes at the cost of increasing collisional dephasing rates that affect the atomic coherence used for LWI. By neglecting these rates we are not able to determine the optimal density at which the trade-off between

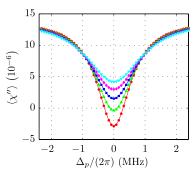


Fig. 6. Velocity-averaged, phase noise-averaged absorption spectra  $\langle \chi''(\Delta_p,T)\rangle$  versus detuning  $\Delta_p$  on the probe transition, for different linewidths of the driving fields  $b_s=b_w=0$  kHz (red dots),  $b_s=b_w=2\pi\times 8$  kHz (green triangles),  $b_s=b_w=2\pi\times 16$  kHz (blue squares),  $b_s=b_w=2\pi\times 24$  kHz (magenta diamonds),  $b_s=b_w=2\pi\times 32$  kHz (cyan triangles), and  $b_r=2\pi\times 25$  MHz for all lines. All other parameters are chosen as in Fig. 5.

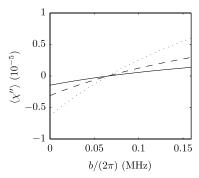


Fig. 7. Velocity-averaged, phase noise-averaged absorption  $\langle \chi'' \rangle$  is plotted for temperatures of 290 K (solid line), 300 K (dashed line), and 310 K (dotted line) against the driving fields' linewidths  $b_s = b_w = b$ .  $\Delta_p = 0$ , whereas all other parameters are chosen as in Fig. 5.

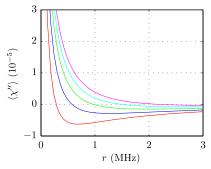


Fig. 8. Velocity-averaged, phase noise-averaged absorption  $\langle \chi'' \rangle$  plotted against the incoherent pump rate r on the probe transition for b=0 kHz (red line),  $b=2\pi\times 16$  kHz (blue line),  $b=2\pi\times 32$  kHz (green line),  $b=2\pi\times 48$  kHz (cyan line),  $b=2\pi\times 64$  kHz (magenta line). All other parameters are chosen as in Fig. 5.

optical depth and collisional dephasing maximizes the gain. This has to be determined experimentally.

Figure <u>8</u> shows the dependency of the linear gain on the strength of the incoherent pump applied to the probe transition for different linewidths. This result shows that the loss in linear gain caused by phase noise can, to some extent, be compensated by stronger pumping on the probe transition.

#### 7. EXPECTED LASER POWER

In the previous sections, the gain medium's linear response to the external probe field was investigated, whereas in this section the field  $\mathbf{E}_p$  will be treated as a dynamical quantity: the lasing field. By applying semiclassical laser theory  $[\underline{42}-\underline{45}]$  this will lead to the stationary laser power.

The dynamics of the lasing field are determined by the Maxwell equations, from which the wave equation

$$\left(\frac{1}{c^2}\partial_t^2 + \mu_0 \sigma \partial_t - \Delta\right) \mathbf{E}_p(\mathbf{r}, t) = -\mu_0 \partial_t^2 \mathbf{P}_p(\mathbf{r}, t), \tag{33}$$

can be deduced under the assumptions that the charge density, the gradient of  $\mathbf{P}_p$ , and the magnetization vanish and the current density is given by conductivity  $\sigma$  times the electric field  $\mathbf{E}_p$ . The polarization density  $\mathbf{P}_p$  couples this wave equation to the medium's Bloch equations.

To solve this problem, we start by expanding the laser field

$$\mathcal{E}_p(\mathbf{r},t) = \sum_n \mathcal{E}_n(t) u_n(\mathbf{r}) \exp[i\phi_n(t)], \tag{34}$$

in the resonator's Hermite–Gauss modes  $u_n(\mathbf{r})$  (cf. Appendix B), which are known to accurately describe modes in ordinary optical resonators [46].  $\phi_n$  is the phase and  $\mathcal{E}_n$  is the real amplitude of the nth mode. Choosing a convenient normalization, the Hermite–Gauss modes obey the orthogonality relation

$$\int_{\mathbb{R}^3} u_m^*(\mathbf{r}) u_n(\mathbf{r}) \mathrm{d}^3 \mathbf{r} = V_c \delta_{mn},\tag{35}$$

with  $V_c$  being the resonator's mode volume. The next step is to project Eq. (33) onto  $u_n$  using Eqs. (1), (34), and (35). If we assume the paraxial approximation to be valid, small losses in the resonator, and further apply the slowly varying envelope approximation (SVEA), then we obtain the equation of motion for the nth mode amplitude

$$\partial_t \mathcal{E}_n(t) + \frac{\sigma}{2\epsilon_0} \mathcal{E}_n(t) = -\frac{\omega_p V_0^{(n)}}{2\epsilon_0 V_c} \Im[\mathcal{P}_n(t)], \tag{36}$$

with

$$V_0^{(n)} = \int_{\mathcal{V}} u_n^*(\mathbf{r}) u_n(\mathbf{r}) d^3 \mathbf{r}, \tag{37}$$

$$\mathcal{P}_n(t) = \int_{\mathcal{V}} u_n^*(\mathbf{r}) \mathcal{P}_p(\mathbf{r}, t) e^{-i\phi_n(t)} d^3 \mathbf{r},$$
 (38)

and  $\mathcal V$  denoting the volume of the gain medium. In the derivation of Eq. (36), we used the dispersion relation  $k_p=\omega_p/c$  for the wave vector of the Hermite–Gauss modes and the fact that these modes approximately obey the Helmholtz equation (cf. Appendix B). In the following, we will assume that the amplitude  $\mathcal E_0$  of the TEM $_{00}$  is much larger than all higher amplitudes  $\mathcal E_n$  with n>0. Consequently, these higher amplitudes will be neglected. For convenience, we drop the index 0.

To solve Eq. (36), the dependency of the medium's polarization amplitude  $\mathcal{P}$  on the amplitude of the laser field  $\mathcal{E}$  needs to be known. This dependency is determined by the Bloch

equations averaged over the Maxwell–Boltzmann distribution and the phase fluctuations exhibited by the external fields. As we are interested in the stationary limit, we expand the medium's polarization density in powers of the lasing field with the instantaneous (non-)linear susceptibilities  $\langle \chi^{(n)} \rangle$  using the ansatz

$$\mathbf{P}_{p}^{(+)} = \epsilon_{0} \sum_{m=0}^{\infty} \langle \chi^{(2m+1)} \rangle (\mathbf{E}_{p}^{(+)} \cdot \mathbf{E}_{p}^{(-)})^{m} \mathbf{E}_{p}^{(+)}.$$
(39)

These susceptibilities are averaged over the driving fields' phase fluctuations and the Maxwell–Boltzmann velocity distribution and are assumed to be homogeneous over the laser mode's spatial extension in the medium. This assumption will be rectified in the next section. It is worth noting that, for Eq. (39), we assumed frequency conversion effects to be negligible. Furthermore, the usage of instantaneous susceptibilities causes Eq. (39) to be only valid if  $\mathcal E$  varies slowly compared with the time it takes for the medium to respond. Using the expansion given in Eq. (39), the polarization amplitude can be written as

$$\mathcal{P} = \frac{\epsilon_0}{V_0} \sum_{m=0}^{\infty} \langle \chi^{(2m+1)} \rangle V_m \mathcal{E}^{2m+1}, \tag{40}$$

$$= \mathcal{N} d_{ab} \sum_{m=0}^{\infty} \frac{V_m}{(2m+1)!} \frac{\partial^{2m+1} \tilde{\rho}_{ab}}{\partial \Omega^{2m+1}} \bigg|_{\Omega=0} \Omega^{2m+1}, \tag{41}$$

with  $\Omega = d_{ab} \mathcal{E}/\hbar$ 

$$V_m = \int_{\mathcal{V}} |u(\mathbf{r})|^{2m+2} \mathrm{d}^3 \mathbf{r},\tag{42}$$

$$\tilde{\rho}_{ab} = \int_{\mathcal{V}} u^*(\mathbf{r}) \langle \rho_{ab}(\mathbf{r}) \rangle e^{-i\phi} d^3 \mathbf{r}. \tag{43}$$

We calculate the expansion parameter of Eq. (41) by fitting a polynomial of degree 2M+1 to the numerically calculated  $\tilde{\rho}_{ab}(\Omega)$ . A coefficient comparison between Eqs. (40) and (41) then yields the nonlinear susceptibilities. Our calculations show a truncation with M=2 to be sufficient. We introduce the photon number as  $n=2\epsilon_0 V_c \mathcal{E}^2/(\hbar\omega_p)$ . Inserting Eq. (40) in Eq. (36), and truncating the series at m=2, we arrive at

$$\partial_t n = \alpha n - \beta n^2 - \gamma n^3,\tag{44}$$

with the linear gain parameter

$$\alpha = -\frac{\sigma}{\epsilon_0} - \frac{\omega_p V_0}{V_c} \chi_1'',\tag{45}$$

the nonlinear saturation parameters

$$\beta = \frac{\hbar \omega_p^2 V_1}{2\epsilon_0 V_c^2} \chi_3'' \qquad \gamma = \frac{\hbar^2 \omega_p^3 V_2}{4\epsilon_0 V_c^3} \chi_5'', \tag{46}$$

and  $\chi_m''=\Im(\langle\chi^{(m)}\rangle).$  Thus, the stationary photon number is given as

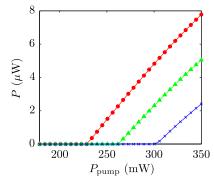


Fig. 9. Stationary laser power P inside the cavity versus pumping power  $P_{\rm pump}$  for  $b_s=2\pi\times45$  kHz and  $b_w=2\pi\times21.6$  kHz (red dots),  $b_s=2\pi\times50$  kHz and  $b_w=2\pi\times24$  kHz (green triangles), and  $b_s=2\pi\times55$  kHz and  $b_w=2\pi\times26.4$  kHz (blue crosses). The parameters T=300 K, A=4 mm²,  $Q=\varepsilon_0\omega_p/\sigma=198\times10^6$  (quality factor), and  $V_0/V_c=0.01$  were used. All other parameters are chosen as in Fig. 5.

$$n_{\rm st} = \begin{cases} -\frac{\beta}{2\gamma} + \sqrt{\frac{\beta^2}{4\gamma^2} + \frac{\alpha}{\gamma}} = \frac{\alpha}{\beta} + O(\gamma), & \alpha > 0\\ 0, & \alpha \le 0 \end{cases}$$
 (47)

The sign of the linear gain parameter  $\alpha$  indicates whether the laser system is above  $(\alpha > 0)$  or below  $(\alpha \le 0)$  threshold while  $\beta$  and  $\gamma$  are saturation parameters that determine the stationary power when above threshold. For  $\gamma \to 0$ , we obtain the standard form of the photon number equation for a laser [44].

Assuming the laser mode to be transversely well localized in the medium, the approximation  $V_m = V_0/2^m$  is justified. Further, the stationary laser power can be calculated to  $P = \hbar \omega_p c \pi w_0^2 n/(2V_c)$ , with  $w_0$  being the mode's beam waist. Figure  $\underline{9}$  shows the dependency of the calculated stationary laser power on the pumping power  $P_{\text{pump}}$  for different linewidths of the driving fields. The pumping power is related to the incoherent pump rate r by

$$P_{\text{pump}} = \frac{\sqrt{2}\hbar\omega_p^3 \sigma_o A}{\sqrt{\pi^3}c^2\Gamma_{ab}} r. \tag{48}$$

We assume the pump field to have a Gaussian spectrum with central frequency  $\omega_p$  and variance  $\sigma_\omega = 2\pi \times 440$  MHz, corresponding to a Doppler spectrum at temperature T=300 K. Further, A denotes the effective area cross section of the pump field's beam. The graphs show the expected behavior, no lasing until a threshold pump power  $P_{\rm thr}$ , and a merely linear dependency on the pump power above threshold. Increasing linewidths shift the threshold toward larger pump intensities and result in a flatter slope.

Figure <u>10</u> shows the dependency of the threshold pump power on the driving fields' linewidths. This graph reveals the importance of reducing the phase noise of the external laser for the feasibility of this experiment.

### 8. RESONATOR MODES

In the previous section, it has been assumed that the spatial distribution of the laser field is that of a Gaussian mode. In this section, this assumption's validity will be proved by calculating the spatial gain distribution in the medium. Using this result, we obtain the real modes of the laser system. Assuming

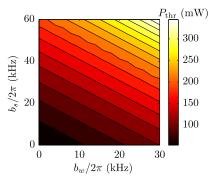


Fig. 10. Threshold pumping power  $P_{\rm thr}$  is plotted against the external laser linewidths  $b_s$  and  $b_w$ . The same parameters as in Fig.  $\underline{9}$  were used.

the laser field  $\mathbf{E}_p$  to be highly monochromatic, we can neglect the time dependency of its amplitude  $\mathcal{E}_p$  and write

$$\mathcal{E}_p(\mathbf{r}) = \psi(x, y; z) \exp(i\mathbf{k}_p \cdot \mathbf{r}). \tag{49}$$

In the paraxial approximation, we assume that x and y are variables and z becomes the chronological parameter. Within the linear response approximation, the slowly varying envelope  $\psi(z) \equiv \psi(x,y;z)$  obeys the Schrödinger-like wave equation

$$i\partial_z \psi(z) = [T + V(z)]\psi(z). \tag{50}$$

We have used the following definitions:

$$T\psi(z) \equiv -\frac{1}{2k_p} (\partial_x^2 + \partial_y^2) \psi(x, y; z), \tag{51}$$

$$V(z)\psi(z) \equiv -\frac{k_p}{2} \langle \chi^{(1)}(x,y;z) \rangle \psi(x,y;z), \tag{52} \label{eq:52}$$

and the wave vector's norm  $k_p = |\mathbf{k}_p|$ . It is worth noting that V(z) is a non-Hermitian complex potential, accounting for changes in the index of refraction and absorption.

#### A. Propagation through the Empty Resonator

Before including the gain medium in our considerations, we will calculate the modes of the empty open resonator. In the following, we will briefly review the basic procedure of light propagation in open cavities [45,47,48].

In free space ( $\chi^{(1)} = 0$ ), the solution to Eq. (50) is given by

$$\psi(z) = \mathcal{F}(z - z')\psi(z') = e^{-iT(z-z')}\psi(z'),$$
 (53)

with the initial field distribution  $\psi(z')$ . The explicit form of Eq. (53) for  $\psi(x,y;z)$  is just the Fresnel diffraction integral, and can be evaluated efficiently with fast Fourier-transform algorithms.

To simulate the round trip in an optical resonator, the action of a mirror with radii of curvature  $R_x$  and  $R_y$  and aperture function  $\mathcal{A}(x,y)$  on the field  $\psi$  needs to be specified

$$\mathcal{M}\psi(z) \equiv e^{-ik_p(x^2/R_x + y^2/R_y)} \mathcal{A}(x, y) \psi(x, y; z). \tag{54}$$

Combining free propagation with equal length L and the action of the four mirrors in the ring cavity shown in Fig.  $\underline{11}$ ,

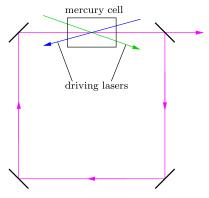


Fig. 11. Scheme of the LWI system's resonator. The one-directional ring resonator design and the orientation of the driving fields, represented by the blue and the green arrow, respectively, is enforced by the Doppler-free configuration described earlier.

defines a round trip operator  $\mathcal{R} \equiv [\mathcal{MF}(L)]^4$ . This yields an eigenvalue problem

$$\mathcal{R}\psi_{\gamma} = \gamma\psi_{\gamma},\tag{55}$$

for the eigenmodes  $\psi_{\gamma}$  labeled by the complex eigenvalue  $\gamma$ . The mirrors have a curvature radius R and a tilt angle of 45°. We choose the x-direction to be in the sagittal plane and the y-direction to be in the tangential plane. From this follows  $R_x = R \cos(45^\circ)$  and  $R_y = R/\cos(45^\circ)$ .

Starting from Fox and Li [49], different methods [46,50–52] have been developed to solve this eigenvalue problem. In our work, we use the Arnoldi–Krylov method [53,54] to find the largest eigenvalues  $\gamma_{mn}$  and the corresponding eigenvectors  $\psi_{mn}$ , which are the self-consistent transverse electromagnetic-modes (TEM) of the ring cavity defined by  $\mathcal{R}$ . Figure 12 shows the calculated modes' intensity patterns on the output mirror. As expected, these modes show strong resemblance to the Hermite–Gauss functions used for the mode expansion in the previous section.

### B. Propagation in Inhomogeneous Media

In Section 7, we have assumed spatially homogeneous susceptibilities to calculate the stationary intensity of the laser field. This does not correspond to the real situation, where the intersection of external Gaussian laser beams creates a tilted,

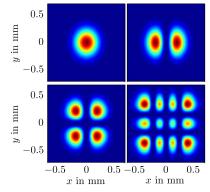


Fig. 12. Transverse intensity patterns on the output mirror are shown for the modes  $\text{TEM}_{00}$ ,  $\text{TEM}_{10}$ ,  $\text{TEM}_{11}$ , and  $\text{TEM}_{32}$  of the empty ring resonator. A quadratic aperture with a diameter of 1.38 mm was used together with mirror radii R=100 cm and distance L=20 cm.

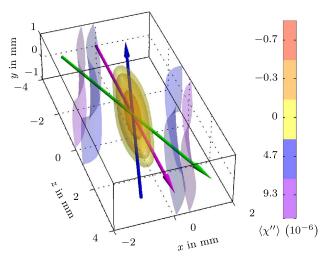


Fig. 13. Iso-surfaces of the gain distribution  $\langle \chi''(x,y;z)\rangle$  versus position. The green (weak driving laser), blue (strong driving laser) and violet (probe laser) arrows correspond to the laser beams' directions obeying the Doppler-free scheme. The external driving fields are Gaussian beams with waists  $w_0=2$  mm, powers  $P_s=200$  mW and  $P_w=1.4$  mW, linewidths  $b_s=2\pi\times50$  kHz and  $b_w=2\pi\times24$  kHz, and polarizations as given in Eq. (23). The given laser powers correspond to peak Rabi frequencies of  $\Omega_s^{\pm 1}=2\pi\times3.5$  MHz and  $\Omega_w^{\pm 1}=2\pi\times3.7$  MHz, respectively. r=2.3 MHz and all other parameters are chosen as in Fig. 5.

ellipsoidal gain distribution, as shown in Fig. <u>13</u>. The orientations of the driving fields' wave vectors are fixed by the three-photon Doppler-free configuration in Fig. 4.

The central yellow–orange structure provides gain for the laser, whereas in the blue structures, on both sides, amplified absorption is observed. This can be explained by considering the ratio  $\Omega_s/\Omega_w$  in both areas. The gain region is basically centered on the laser beam associated with  $\Omega_s$ , resulting in the mentioned ratio to be large while increased absorption is observed in regions with a small ratio  $\Omega_s/\Omega_w$ . For small  $\Omega_s$ , the described coherence effect is not observed, since the needed Autler–Townes splitting cannot be achieved, whereas a relatively large  $\Omega_w$  prevents population trapping in the state  $|d\rangle$  and by this means increases absorption on the lasing transition.

To investigate the influence of the inhomogeneous gain distribution  $\langle \chi^{(1)}(\mathbf{r}) \rangle$  on the mode structure, we need to propagate the field through the medium with length  $L_m$ 

$$\psi(z_f) = \mathcal{K}\psi(z_i) \equiv \mathcal{T}e^{-i\int_{z_i}^{z_f} [T+V(z)]dz} \psi(z_i), \tag{56}$$

with  $z_i=-L_m/2$  and  $z_f=L_m/2$ . This formal definition of the chronological ordered  $(\mathcal{T})$  propagator  $\mathcal{K}$  is evaluated approximately by splitting the medium into N short slices of length  $\delta z=L_m/N$  and using the split operator method [55,56]

$$\mathcal{K} = e^{-iT\frac{\delta z}{2}} \left( \prod_{l=0}^{N-1} e^{-iV(z_l)\delta z} e^{-iT\delta z} \right) e^{iT\frac{\delta z}{2}},\tag{57}$$

where we have evaluated the potential at positions  $z_l = z_i + l\delta_z$ .

Now, this modifies the round trip operator of the cavity and the gain medium to

$$\mathcal{R}' = e^{-\nu} \mathcal{M} \mathcal{F}(L') \mathcal{K} \mathcal{F}(L') [\mathcal{M} \mathcal{F}(L)]^3, \tag{58}$$

with  $L'=(L-L_m)/2$ . The additional factor  $e^{-\nu}$  phenomenologically models the cumulative loss per round trip caused by output coupling and imperfection of optical elements. The corresponding resonator modes can again be calculated using the Arnoldi–Krylov method.

#### C. Results

The crucial parameters for the experiment are the gain per round trip  $|\gamma|^2$  and the beam quality, which can be measured by the  $M^2$  parameter [57,58] defined for the transverse x-direction as

$$M_x^2 = \frac{\pi \theta_x d_x}{4\lambda},\tag{59}$$

with the wavelength  $\lambda$ , the divergence angle in x-direction  $\theta_x$ , and beam diameter in x-direction  $d_x$  at the beam's waist. Hermite–Gauss modes of order m have a beam quality characterized by  $M_x^2=2m+1$ .

The most important control parameter for the gain medium's structure is the spatial field distributions of the driving lasers. We assume the driving fields to be Gaussian beams, focused in the center of the gain medium. Consequently, the field distributions are determined by the beams' waists. Since the driving fields' peak intensities are constrained to have optimal gain in the focal region, a certain beam waist corresponds to a certain required power.

Figures 14 and 15 show the dependencies of the linear amplification per round trip  $|\gamma|^2$  and the beam quality parameter  $M_x^2$  on the driving field waist  $w_0$ , respectively. For small  $w_0$ , the laser field is attenuated in the medium, resulting in  $|\gamma|^2 < 1$ , whereas for larger  $w_0$ , the gain region increases and, at some point, the gain in the medium compensates for the absorption and diffraction losses ( $|\gamma|^2 = 1$ ); for yet larger  $w_0$ , the field is amplified after each round trip and the laser process starts. If  $w_0$  is much larger than the laser field's extension in the gain medium, then the gain saturates. In the case of large  $w_0$ , the beam quality of the laser field reaches the beam quality of the empty resonator modes (cf. Fig. 12). For small  $w_0$ , the beam quality is worse and  $M_x^2$  exceeds the former mentioned value considerably. This can be explained by interpreting the gain region in the medium as an effective aperture for the laser beam. If this aperture is much larger than the transverse

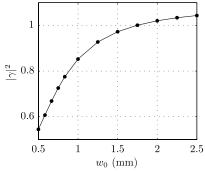


Fig. 14. Linear amplification  $|\gamma_{00}(w_0)|^2$  per cavity round trip for  $\text{TEM}_{00}$  plotted against driving field waist  $w_0$ . The cavity design shown in Fig.  $\underline{11}$  was used with the same parameters as in Fig.  $\underline{12}$ , and  $e^{-\nu}=0.\overline{95}$ . All other parameters are chosen as in Fig. 13.

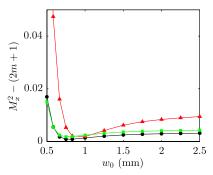


Fig. 15. Beam quality parameter  $M_x^2$  plotted against driving field waist for  $\text{TEM}_{00}$  (black dots),  $\text{TEM}_{01}$  (green squares), and  $\text{TEM}_{10}$  (red triangles). All parameters are chosen as in Fig. 14.

extension of the laser beam's intensity distribution, then the aperture has no significant influence on the laser beam and the resulting modes are those of the empty resonator. For smaller  $w_0$ , the effective aperture of the gain region becomes smaller and the laser beam is diffracted at this aperture, resulting in poorer beam quality and larger  $M_x^2$  values. In the intermediate regime, one observes a minimum in  $M_x^2$  optimal mode quality. This is obtained when the gain structure in the medium and the respective mode's intensity distribution have the best match. Diffraction patterns in the outer regions of the intensity distributions are absorbed while the relevant part of the mode is not diffracted.

### 9. CONCLUSION

We have developed a realistic multilevel model for the UV lasing scheme in mercury vapor proposed in [15], including technical noise of the driving field, Doppler broadening, the spatial inhomogeneous structure of the gain medium, and self-consistent eigenmodes of a four-mirror ring cavity. This model was used to identify crucial experimental parameters, such as the linewidths and the waists of the driving fields, and to investigate the dependency of linear gain, stationary power, and mode quality of the laser system on these parameters. The results of this analysis demonstrate the parameter ranges and the expected performance of the laser system.

# APPENDIX A: DETAILS OF PDM CALCULATION

The stochastic phases  $\varphi_s$ ,  $\varphi_w$ , and  $\varphi_r$  appear in the Bloch equations as parameters. To separate the stochastic and deterministic dynamics, we apply the transformation given in Eq. (31) with

$$\hat{U}(t) = \exp\left(\frac{i}{2}\sum_{k}\varphi_{k}(t)\sum_{j}\xi_{kj}\hat{s}_{jj}\right),\tag{A1}$$

$$\xi = \begin{cases} s & c & a & e \\ w & -1 & -1 & 1 & 1 & 1 \\ 1 & 1 & 1 & -1 & 1 \\ 1 & 1 & 1 & 1 & -1 \end{cases}.$$
 (A2)

The sum over j extends over the atomic states, whereas  $k \in \{s, w, r\}$ . Applying the rules of Ito calculus [40] on the variable substitution  $d\hat{\rho} \to d\hat{\rho}$ , we obtain

$$d\hat{\varrho} = \mathcal{L}\hat{\varrho}dt + \frac{1}{4} \sum_{k,k'} d\varphi_k d\varphi_{k'} \sum_{i,j} \xi_{kj} \xi_{ki} \hat{s}_{jj} \hat{\varrho} \hat{s}_{ii}$$
$$-\frac{1}{8} \sum_{k,k'} d\varphi_k d\varphi_{k'} \sum_{j} (\hat{s}_{jj} \hat{\varrho} + \hat{\varrho} \hat{s}_{jj}), \tag{A3}$$

with  $\mathcal{L}=\mathcal{L}_c+\mathcal{L}_i$ . It is worth noting that  $\mathcal{L}$  is deterministic as the transformation  $\hat{U}$  separated the deterministic evolution from the stochastic fluctuations. Under the assumption that  $\hat{\varrho}$  is non-anticipating  $\langle \hat{\varrho} d\varphi_k \rangle = 0$ , the average of Eq. (A3) over the phase fluctuations is given by

$$\langle d\hat{\varrho} \rangle = (\mathcal{L}_c + \mathcal{L}_i + \mathcal{L}_{pd}) \langle \hat{\varrho} \rangle dt.$$
 (A4)

The phase-diffusion Liouvillian appearing in Eq. (32) is thus given by

$$\mathcal{L}_{pd}\langle\hat{\varrho}\rangle = \sum_{k} \frac{b_{k}}{2} \sum_{i,j} \xi_{kj} \xi_{ki} \hat{s}_{jj} \langle\hat{\varrho}\rangle \hat{s}_{ii} - \sum_{k} \frac{b_{k}}{4} \sum_{j} (\hat{s}_{jj} \langle\hat{\varrho}\rangle + \langle\hat{\varrho}\rangle \hat{s}_{jj}). \tag{A5}$$

For Eq. (A4), the equations [Eq. (27)] for the stochastic phases were used together with the properties of the independent Wiener increments  $\langle dW_k dW_{k'} \rangle = \delta_{kk'} dt$ .

#### APPENDIX B: HERMITE-GAUSS MODES

The Hermite–Gauss mode [45] of order (mn) is given by

$$u_{mn}(x, y, z) = N(z)u_m(x, z)u_n(y, z)e^{-ik_pz + i\Phi_{mn}(z)},$$
 (B1)

with the one-dimensional mode function

$$u_m(x,z) = H_m \left( \frac{\sqrt{2}x}{w_1(z)} \right) \exp\left( \frac{-x^2}{w_1^2(z)} - \frac{ik_p x^2}{2R_1(z)} \right),$$
 (B2)

the normalization factor N(z), the Guoy phase  $\Phi_{mn}(z)$ , the beam width  $w_j(z)$ , and the curvature radius  $R_j(z)$ .  $H_m$  denotes the mth Hermite polynomial. In the case of the ring resonator, it is important to note that the z-direction is the direction of the optical axis tilted by the mirrors and that the x- and y-directions are the corresponding local transverse directions.

The Hermite–Gauss modes are solutions to the paraxial wave equation in vacuum [cf. Eq. (50)]. In the paraxial case, they approximately obey the Helmholtz equation

$$\Delta u_{mn}(\mathbf{r}) \approx -k_p^2 u_{mn}(\mathbf{r}).$$
 (B3)

### **ACKNOWLEDGMENTS**

We acknowledge support by the Deutsche Forschungsgemeinschaft (DFG) grant WA 1658/2-1.

# REFERENCES

- O. Kocharovskaya and Y. Khanin, "Coherent amplification of an ultrashort pulse in a three-level medium without population inversion," JETP Lett. 48, 630–634 (1988).
- S. E. Harris, "Lasers without inversion: interference of lifetimebroadened resonances," Phys. Rev. Lett. 62, 1033–1036 (1989).
- M. O. Scully, S.-Y. Zhu, and A. Gavrielides, "Degenerate quantum-beat laser: lasing without inversion and inversion without lasing," Phys. Rev. Lett. 62, 2813–2816 (1989).

- O. Kocharovskaya, "Amplification and lasing without inversion," Phys. Rep. 219, 175–190 (1992).
- M. O. Scully and M. Fleischhauer, "Lasers without inversion," Science 263, 337–338 (1994).
- M. D. Lukin, M. O. Scully, G. R. Welch, E. S. Fry, L. Hollberg, G. G. Padmabandu, H. G. Robinson, and A. S. Zibrov, "Lasing without inversion: the road to new short-wavelength lasers," Laser Phys. 6, 436–447 (1996).
- J. Mompart and R. Corbalán, "Lasing without inversion,"
   J. Opt. B 2, R7–R24 (2000).
- 8. A. Nottelmann, C. Peters, and W. Lange, "Inversionless amplification of picosecond pulses due to Zeeman coherence," Phys. Rev. Lett. **70**, 1783–1786 (1993).
- 9. E. S. Fry, X. Li, D. Nikonov, G. G. Padmabandu, M. O. Scully, A. V. Smith, F. K. Tittel, C. Wang, S. R. Wilkinson, and S.-Y. Zhu, "Atomic coherence effects within the sodium  $d_1$  line: lasing without inversion via population trapping," Phys. Rev. Lett. **70**, 3235–3238 (1993).
- A. S. Zibrov, M. D. Lukin, D. E. Nikonov, L. Hollberg, M. O. Scully, V. L. Velichansky, and H. G. Robinson, "Experimental demonstration of laser oscillation without population inversion via quantum interference in Rb," Phys. Rev. Lett. 75, 1499–1502 (1995).
- J. A. Kleinfeld and A. D. Streater, "Gain and coherence effects induced by strong cw-laser coupling in potassium-rare-gas mixtures," Phys. Rev. A 53, 1839–1853 (1996).
- S. Y. Kilin, K. T. Kapale, and M. O. Scully, "Lasing without inversion: counterintuitive population dynamics in the transient regime," Phys. Rev. Lett. 100, 173601 (2008).
- A. A. Svidzinsky, L. Yuan, and M. O. Scully, "Transient lasing without inversion," New J. Phys. 15, 053044 (2013).
- L. Yuan, D. Wang, A. A. Svidzinsky, H. Xia, O. Kocharovskaya, A. Sokolov, G. R. Welch, S. Suckewer, and M. O. Scully, "Transient lasing without inversion via forbidden and virtual transitions," Phys. Rev. A 89, 013814 (2014).
- E. S. Fry, M. D. Lukin, T. Walther, and G. R. Welch, "Four-level atomic coherence and cw VUV lasers," Opt. Commun. 179, 499–504 (2000).
- M. D. Lukin, S. F. Yelin, M. Fleischhauer, and M. O. Scully, "Quantum interference effects induced by interacting dark resonances," Phys. Rev. A 60, 3225–3228 (1999).
- M. Takeoka, T. Nakata, and F. Kannari, "Low-threshold amplification of vacuum-ultraviolet radiation in bichromatically driven Kr gases," J. Opt. Soc. Am. B 15, 2967–2974 (1998).
- 18. W. P. Schleich, Quantum Optics in Phase Space (Wiley, 2001).
- S. M. Barnett and P. M. Radmore, Methods in Theoretical Quantum Optics (Oxford University, 1997).
- W. H. Louisell, Quantum Statistical Properties of Radiation (Wiley, 1973).
- 21. A. Roth, Vacuum Technology (North-Holland, 1990).
- P. Villwock, "Kühlen und Fangen von neutralen Hg-Atomen," Ph.D. dissertation (TU Darmstadt, 2010).
- R. Kubo, "Statistical-mechanical theory of irreversible processes.
   I. general theory and simple applications to magnetic and conduction problems," J. Phys. Soc. Jpn. 12, 570–586 (1957).
- I. I. Sobelman, Atomic Spectra and Radiative Transitions, 2nd ed. (Springer, 1991).
- National Institute of Standards and Technology., "Atomic spectra database," Report, 2013, available at <a href="http://www.nist.gov/pml/data/asd.cfm">http://www.nist.gov/pml/data/asd.cfm</a>.
- E. Lewis, "Collisional relaxation of atomic excited states, line broadening and interatomic interactions," Phys. Rep. 58, 1–71 (1980).
- T. Beyer, D. Kolbe, M. Scheid, F. Markert, and J. Walz, "Twophoton spectroscopy of mercury and velocity-selective double resonances," Phys. Rev. A 80, 053414 (2009).
- P. Laporte and H. Damany, "High density self-broadening of the 253.65 nm mercury resonance line," J. Quant. Spectrosc. Radiat. Transfer 22, 447–466 (1979).
   C. O'Brien, P. M. Anisimov, Y. Rostovtsev, and O.
- C. O'Brien, P. M. Anisimov, Y. Rostovtsev, and O. Kocharovskaya, "Coherent control of refractive index in far-detuned λ systems," Phys. Rev. A 84, 063835 (2011).
- J. Guo, P. R. Berman, B. Dubetsky, and G. Grynberg, "Recoilinduced resonances in nonlinear spectroscopy," Phys. Rev. A 46, 1426–1437 (1992).

- P. Horak, K. M. Gheri, and H. Ritsch, "Recoil-induced lasing of cold atoms," Phys. Rev. A 52, 554–565 (1995).
- T. Haslwanter, H. Ritsch, J. Cooper, and P. Zoller, "Laser-noiseinduced population fluctuations in two- and three-level systems," Phys. Rev. A 38, 5652–5659 (1988).
- 33. M. Osinski and J. Buus, "Linewidth broadening factor in semi-conductor lasers—an overview," IEEE J. Quantum Electron. **23**, 9–29 (1987).
- H. Ritsch, P. Zoller, and J. Cooper, "Power spectra and variance of laser-noise-induced population fluctuations in two-level atoms," Phys. Rev. A 41, 2653–2667 (1990).
- R. Walser and P. Zoller, "Laser-noise-induced polarization fluctuations as a spectroscopic tool," Phys. Rev. A 49, 5067–5077 (1994)
- M. Fleischhauer, M. D. Lukin, D. E. Nikonov, and M. O. Scully, "Influence of pump-field phase diffusion on laser gain in a double-λ non-inversion laser," Opt. Commun. 110, 351–357 (1994).
- 37. S.-Q. Gong, Z.-Z. Xu, Z.-Q. Zhang, and S.-H. Pan, "Change from an inversion laser to a noninversion laser due to a phase-fluctuation effect," Phys. Rev. A **52**, 4787–4790 (1995).
- 38. G. Vemuri and D. M. Wood, "Lasing without inversion with a fluctuating pump: gain dependence on pump noise and frequency," Phys. Rev. A **50**, 747–753 (1994).
- S. Sultana and M. S. Zubairy, "Effect of finite bandwidth on refractive-index enhancement and lasing without inversion," Phys. Rev. A 49, 438–448 (1994).
- C. W. Gardiner, Handbook of Stochastic Methods, 3rd ed. of Springer Series in Synergetics (Springer, 2003).
- 41. N. G. van Kampen, Stochastic Processes in Physics and Chemistry (North-Holland, 1981).
- W. E. Lamb, "Theory of an optical maser," Phys. Rev. 134, A1429–A1450 (1964).
- M. Sargent, M. O. Scully, and W. E. Lamb, Laser Physics (Addison-Wesley, 1974).

- 44. H. Haken, Light, Vol. 2 (North-Holland, 1985).
- 45. A. Siegman, Lasers (University Science Books, 1986).
- A. E. Siegman and H. Y. Miller, "Unstable optical resonator loss calculations using the prony method," Appl. Opt. 9, 2729–2736 (1970).
- 47. M. Born and E. Wolf, Principles of Optics (Pergamon, 1959).
- N. Hodgson and H. Weber, Laser Resonators and Beam Propagation, 2nd ed. (Springer, 2004).
- A. G. Fox and T. Li, "Resonant modes in a maser interferometer," AT&T Tech. J. 40, 453–488 (1960).
- W. H. Southwell, "Virtual-source theory of unstable resonator modes," Opt. Lett. 6, 487–489 (1981).
- C. Yuanying, W. Youqing, H. Jin, and L. Jiarong, "An eigenvector method for optical field simulation," Opt. Commun. 234, 1–6 (2004).
- 52. G. New and Z. D. Kaddour, "Unstable resonator modes: a beam expansion approach," J. Mod. Opt. **59**, 1363–1370 (2012).
- 53. W. P. Latham and G. C. Dente, "Matrix methods for bare resonator eigenvalue analysis," Appl. Opt. 19, 1618–1621 (1980).
- G. H. Golub and C. F. van Loan, Matrix Computations (Johns Hopkins University, 1996).
- J. A. Fleck, Jr., J. R. Morris, and M. D. Feit, "Time-dependent propagation of high energy laser beams through the atmosphere," Appl. Phys. 10, 129–160 (1976).
- J. van Roey, J. van der Donk, and P. E. Lagasse, "Beampropagation method: analysis and assessment," J. Opt. Soc. Am. 71, 803–810 (1981).
- A. E. Siegman, "Defining, measuring, and optimizing laser beam quality," Proc. SPIE 1868, 2–12 (1993).
- Technical Committee ISO/TC 172, Optics and photonics, Subcommittee SC 9, Electro-optical systems, "Lasers and laser-related equipment test methods for laser beam widths, divergence angles and beam propagation ratios," Tech. Rep. ISO 11146-1:2005(E), International Organization for Standardization, 2005.